

Okken

Low Voltage Modular Fully Withdrawable Switchboards

Technical Reference Guide

High quality Australian manufacturing





Mayfield Industries are proudly the sole Australian manufacturer of the Okken low voltage switchboard system built under license from Schneider. We have been a certified Schneider Electric partner since 2012, manufacturing sheetmetal and copper parts with complete electrical assembly that takes place in our Adelaide facility.





Maximising Uptime: The Okken low voltage, fully withdrawable switchboard system has been designed for some of the following industry sectors in Australia









DATA CENTRES

MINERAL AND METALS PROCESSING

OIL & GAS

WATER & WASTE WATE









MINING

NFRASTRUCTURE

FFSHORE PLATFORMS

MARINE

Mayfield Industries are the sole manufacturer of Okken in Australia. Some of our clients include:





















Okken ratings and features



mayfield

SUMMARY OF FEATURES AND OPTIONS

- Forms of internal separation up to Form 4b
- Up to 690Vac
- Degree of Protection up to IP54
- Maximum busbar rating up to
- Maximum Incomer & Feeder Rating up to 6300A
- Motor Control up to 250kW
- 150kA rated short circuit withstand current
- Fully verified with Schneider componentry
- Real time thermal monitoring is available

- Arc ignition protected zones in accordance with IEC TR 61641 which includes epoxy coated busbars and insulating joint covers
- Withdrawable compartments with connected, test and disconnect positions. All positions have a lockout facility
- Closed door racking drawers for extra operator protection in all drawer positions, particularly in case of internal short-circuit or arc event, and even during connecting and disconnecting
- Solutions available to meet Marine or 2.7G/5G seismic requirements
- Single or double front design



70-2 half size (left) and full size (right) drawers



Built under License from Schneider Electric Okken is a flexible modular switchboard design that provides minimal downtime during maintenance and upgrades



Installation is made very easy with delivery of all switchboards, 100% factory tested on purpose-built plinths.





Okken offers a complete range of switchboard configurations to satisfy the requirements of each site. The below is a summary of arrangements that can be configured to suit project requirements





230

- Very high power MTZ incomers and feeders
- 4000 to 6300 A



115

- High power MTZ incomers and feeders
- up to 4000 A



70-2 Single & **Double Front**

- Electrical distribution
- up to 1600A
- Withdrawable polyfast distribution drawers



115/70-2

- Mixed Incomer/Feeder
- up to 3200A
- Withdrawable polyfast distribution drawers



VSD/SS

- Variable speed drives and soft starters
- up to 400kW fixed
- up to 55kW with drawable



Single MTZ1/MTZ2/ NW/NT/NS

- Incomer or feeder
- up to 3200A for MTZ/NW
- up to 1600A for NT/NS

Okken switchboards are designed by selecting the appropriate tier type, configured with add-on compartments. Okken can be designed and manufactured in many different arrangements. Cable connection is possible at the top or bottom in the front or through the rear. Vertical cable compartments are also installed for side cable entry.



The following is a summary of different compartment dimensions.


Please consult Mayfield for specific project sizing.

Okken Technical Specifications

Device Cubicle Application	Width (mm)	Depth (mm)
Single NT/NS	450	600
Single NW	650	600
115	650	600
115/70-2	650	600
70-2	650	600
230	1150	1000
70-2 Double Front	1100 & 1300	1200

Add on compartment	Width (mm)	Depth (mm)	Application
Side cable	350, 450 & 650	600 & 400	Used for cable entry/exit of connecting distribution drawers such as the 70-2 or 115
Rear cable	450, 650 & 1150	600 & 400	Used for rear cable connected 230, 115, 70-2, Single NW, Single NT/NS columns
Auxiliary	250	600 & 400	Installed to the right of coupling columns for mechanical interlocking

The below add on compartments can be included for some of the above device cubicle applications



Horizontal busbar to vertical busbar connection

The Okken horizontal busbar system is in the top of the switchboard, all bars are 40x10 copper and clamp to the vertical distribution bars. Please consult Mayfield for current rating (Amps) at specific ambient temperatures and ingress protection rating (IP)

Okken




Okken Withdrawable compartments allow for disconnection of Modules without isolation of the switchboard, allowing for maximum uptime. Lockout is possible in each position where the protective device is in the OFF position



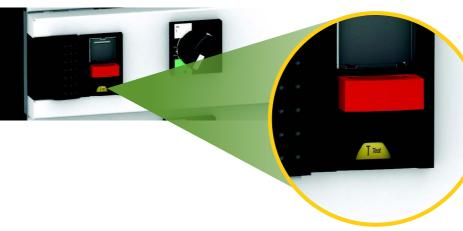
Connected Position

- Normal operational in this position
- The Functional Unit is operational
- Power and auxiliaries are connected



Test

- Maintenance and functional unit verification in this position
- The functional unit is not operational
- Only auxiliaries are connected
- Padlocking in this position



Disconnected

- Not operational in this position
- Power and auxiliaries are disconnected
- Allows for maintenance



Internal arc risks are greatly reduced in each position. The Okken polyfast systems provides double contact clamps, partitioning between live parts and shutters to prevent incorrect installation or unwanted access

Okken Technical Specifications

Standard Environment			
Reference standards	IEC 60439.1 / IEC 61439-1 / IEC 61439-2 AS/NZS 61439.1 Appendix ZC & ZD, IEC 60529		
Climatic resistance			
Damp heat withstand	IEC 60068-2-30		
Dry heat withstand	IEC 60068-2-2		
Low temperature withstand	IEC 60068-21		
Salt spray withstand	IEC 60068-2-11		
Installation	Indoor		
Earthquake withstand	IEC68-3-3 and IRC60721-3-6 according to IBC 2000		
Latinguate with stand	CRT91		
Environment (CEM)	type 2		
Mechanical Data	type 2		
Cable Entry	Top / Bottom		
Access	Front / Rear		
Degree of Protection (IP)	31 / 41 / 54		
Impact withstand index (IK)	10		
Form of separation	2b / 3b / 4a / 4b		
Withdrawability	FFD / WFD / WFW / WWW		
Dimensions	2000 (2000		
Height (mm)	2200 / 2350		
Width (mm)	600 / 650 / 800 / 900 / 1000 / 1100 / 1150 / 1300		
Depth (mm)	600 / 1000 / 1200 / 1400		
Installation modularity in full height 2350mm cubicle	72 modules of 25mm		
Average weight			
cubicle 115 (2500A)	850kg		
cubicle 70-2 PCC	700kg		
cubicle 70-2 MCC	600kg		
cubicle 230 (6300A)	1300kg		
Panel coating	Epoxy / polyester powder (SP03) polymerised, $>$ 50 μ		
Framework	Galvanised		
Panelling colour	RAL 9003 as standard (client specified available)		
Electrical Data			
Rated insulation voltage (Ui)	1000V		
Rated operational voltage	415 / 690V AC		
Rated frequency	50/60 Hz		
Rated impulse voltage (Uimp)	12kV		
Rated auxiliary circuit voltage	230V AC max.		
Overvoltage category	IV		
Degree of pollution	3		
Rated current (In)	6300A		
Horizontal busbar			
Rated short-time current (lcw)	50 / 80 / 100 / 150kA rms for 1s		
Rated peak current	110 / 176 / 220 / 330 kA peak		
Current rating	7300A		
Vertical busbar			
Rated short-time current (lcw)	50 / 80 / 100kA rms for 1s		
Rated peak current	110 / 176 / 220kA peak		
Current rating	4000 / 2000A		
Rated conditional short circuit current (Isc)	Up to 150kA		
Internal arcing protection according to AS/NZS 61439 Appendix ZD	100kA for 0.3 seconds		
Earthing	TT-IT-TNS-TNC		
Larding			
Current limit of power incoming and outgoing feeders	Up to 6300A		

Okken has been designed and certified for specialized applications



Wireless Okken LV thermal monitoring solution



Main

Busbar joint

ACB

terminal

Okken Marine




Okken Marine can be installed on ships and Offshore platforms. Features include bulkhead lighting, doors stays, grab rails and anti-corrosion conductive parts

Okken Marine Switchboard

DARWIN NT QLD BRISBANE ADELAIDE O 0.005 0.01 0.015 0.02 0.03 0.04 0.05 0.06 0.08 0.12 DARWIN NT QLD BRISBANE BRISBANE TAS HOBART

The Okken seismic design has a robustness to vibrations and has been certified to 2.7G & 5G which is suitable to Australian and New Zealand seismic conditions.

The Arc Ignition Protected Zone



Arc Free Horizontal/ Vertical Connection

Arc ignition protected zones are available which includes epoxy coated busbars and joint covers. Enhanced protection can be included by installing the Schneider Vamp arc flash protection system.



Easergy TH110 Wireless Thermal Sensor

Temperature



- Temperature
- Hudmidity



Okken thermal monitoring minimizes downtime and increases safety while reducing insurance premiums related to fire risks

To keep critical equipment up and running is a priority in buildings and facilities worldwide. The objectives are three-fold:

- Maintain operational uptime and business continuity
- Reduce operational expenses and total cost of ownership
- Protect building occupants and electrical distribution equipment

The Okken Thermal Monitoring design combines a robust and proven architecture, standardized modules, and Schneider Electric devices. Permanently installed sensors on busbar connections, cable compartments, and breaker contacts provide continuous monitoring to perform predictive maintenance. While IR inspections may miss critical conditions that happen between scheduled scans.

Okken Thermal Monitoring not only detects potential hazards but immediately sends alerts to operations and maintenance teams, allowing them to respond before any unsafe or damaging conditions occur.









Passionate About Electrical And Telecommunications Infrastructure





Mayfield Industries

Low Voltage Switchboards

- Moducell Demountable
- Okken-Withdrawable MV Switchgear
- Leistung Energie
 Large Scale Switchrooms
 Protection Panels
 Control & Isolation Panels
 PLC and Server Panels



Mayfield Services

On-site support
Commissioning
Maintenance
Switching of HV and MV equipment



ATI Australia

Design, install, maintenance and monitoring of telecommunications systems Power quality solutions Critical power equipment



Western Australia

Design, Manufacturing, Assembly and Commissioning 12 Possner Way, Henderson WA, 6166 T: +61 8 8169 1080

South Australia

Design, Manufacturing, Assembly and Commissioning 3 Gidgie Court, Edinburgh SA, 5111 T: +61 8 8169 1000

Queensland

Design and Engineering Suite 11A, Portal East. 2994 Logan Rd Underwood QLD, 4119 T: +61 7 3036 2740



